



SUITE 1000 21,700 RSF SUITE 900 21,700 RSF

TOTAL

43,400 RSF

Headcount: 159 employees **Efficiency:** 273 rsf/employee

Workplace

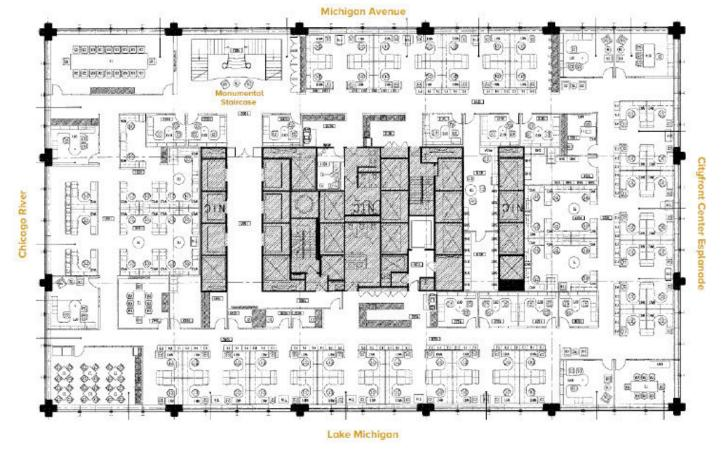
105 private offices54 workstations

Common

2 board rooms 2 small conference rooms kitchen/breakroom telco & storage rooms reception



Monumental staircase





401 NORTH MICHIGAN

CREATIVE / COLLABORATIVE LAYOUT

AREA AMENITIES



SUITE 1000 21,700 RSF

Headcount: 124 employees Efficiency: 175 rsf/employee

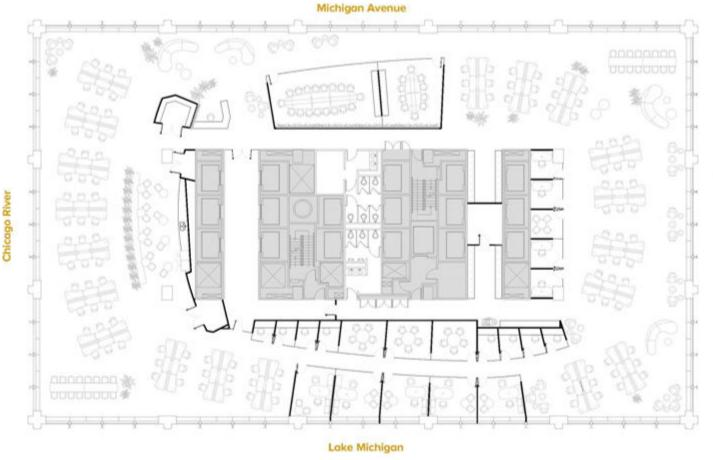
Workplace

Common

9 private offices 115 workstations

IT/server room

kitchen/break area 2 board rooms 1 medium conference room 3 huddle rooms 8 phone rooms





INTERIOR OFFICE LAYOUT

AREA AMENITIES



SUITE 1000 21,700 RSF

NORTH MICHIGAN

Headcount: 107 employees

Efficiency: 203 rsf/employee

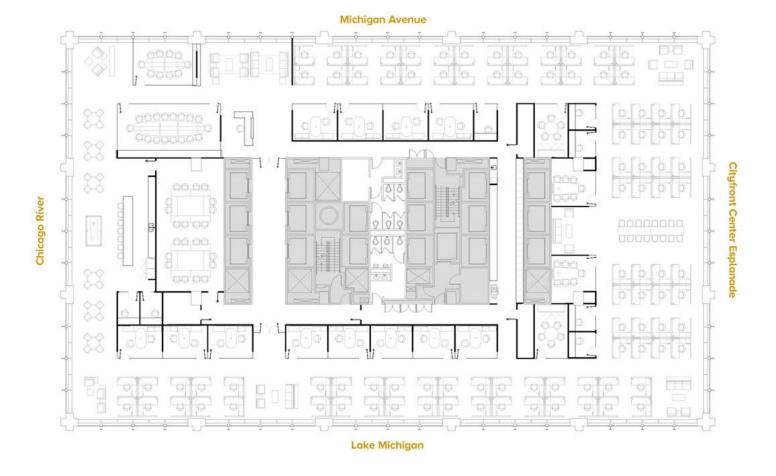
Workplace

Common

12 private offices 95 workstations

kitchen/break area 2 board rooms 4 huddle rooms 1 training room 6 phone rooms

IT/server room







PERIMETER OFFICE LAYOUT

AREA AMENITIES



SUITE 1000 21,700 RSF

NORTH MICHIGAN

Headcount: 88 employees

Efficiency: 247 rsf/employee

Workplace

Common

38 private offices 50 workstations

kitchen/break area 1 board room 6 huddle rooms 4 phone rooms IT/server room

